
RICCO COLLECTION


UNDOUBTEDLY SAFE,













WARMTH OF RICHNESS

It is well established amongst the Architects and Designers that every now and then, we, 'Simpolo', brings new innovative ceramic products to the table. Here we are again, going a step closer to the richness, with the first of its kind, 'RICCO Collection' that is made with 'POSH Surface'.

'RICCO' consists of 18 extraordinary designs separated into three sub-collections according to their visual appeal.

- 18 DESIGNS
- 3 SERIES
- 2 SIZES

AN IDEAL SOLUTION FOR HEAVY TRAFFIC INDOOR SPACES









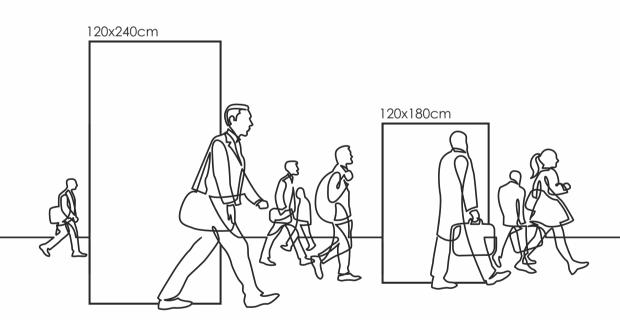




We understand that for heavy traffic indoor spaces you need tiles that are highly durable and so we bring you the perfect solution with the Ricco collection. This collection is the ideal solution for heavy traffic areas.



The Ricco Collection comes in two amazing sizes of 120x240cm and 120x180cm. These are designed keeping in mind the requirements of large spaces and heavy traffic in indoor areas. With these sizes of tiles, the installation process becomes easier and faster and it also gives your area a wide and uncluttered look as the grouting lines decrease.























LIQUID REPELLENT



STAIN RESISTANT



EH NIT



RESISTANT TO NT UV RAYS



IMPACT RESISTANT



FROST RESISTANT

iM⁺ TECHNOLOGY

TOWARDS A BETTER YOU

While our control over the happenings in the world outside is quite limited, we must surely take onus of safety within our own happy place. Today, one's safety, health and wellness are amongst the greatest concerns globally, and this has given us an opportunity to innovate, and to come up with unique solutions that either eliminate or lessen the challenges we face each day.

Utilizing our latest production system, Continua+, we introduce you to a technology that removes uncertainties or doubts involving safety within your home - 'iM+ Technology'. The technology helps the product surface repel any liquid and does not allow unwanted or harmful living organisms to stay or grow. This water repellent and anti-bacterial surface created with 'iM+' requires the lowest maintenance efforts, keeping you from second-guessing your safety indoors.





CONFIDENTLY SMOOTH, COMFORTABLY ELEGANT.

As smooth as the breezing wind, 'POSH Surface' is yet another achievement for us. The exceptional surface is achieved with the exclusive and patented technology, 'Continua+', which is the first of its kind in India. It takes the surface quality to where no other technology can reach. Laying your hands on it will make you realize the elegance of the finish and you will understand how the 'Posh' feels like.

With this innovation, we have overcome the myth that smooth surfaces get scratches and stains. Despite having the unmatched smoothness. 'POSH Surface' is resistant to scratches.



EARTH



There are countless amount of stones that our mother Earth possesses. 'RICCO Earth' takes its inspiration from the same. The six playful and dynamic stone designs will add subtileness to your spaces.











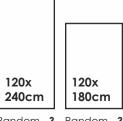
SANDSTAR

 $\underline{\text{Technology}} \cdot iM^{+}$

<u>Type</u> - colorbody

<u>Thickness</u> - 9mm

















BEOLA

 $\underline{\text{Technology}} \cdot iM^{\text{+}}$

 $\underline{\text{Type}}$ - colorbody

<u>Thickness</u> - 9mm

POSH SURFACE 120x 240cm

120x 180cm









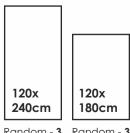
CHEPPO PURE

 $\underline{\text{Technology}} \cdot iM^{\text{+}}$

<u>Type</u> - colorbody

<u>Thickness</u> - 9mm













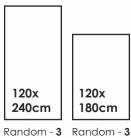
CHEPPO BEACH

 $\underline{\text{Technology}} \cdot iM^{\text{+}}$

<u>Type</u> - colorbody

<u>Thickness</u> - 9mm













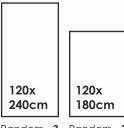
NEATSTONE

 $\underline{\text{Technology}} \cdot iM^{\text{+}}$

<u>Type</u> - colorbody

<u>Thickness</u> - 9mm














SANDSTAR BEACH

 $\underline{\text{Technology}} \cdot iM^{\text{+}}$

<u>Type</u> - colorbody

<u>Thickness</u> - 9mm







RICCO

SEIZE THE BRILLIANCE

The four classic white designs and two complimenting greys are best if you are looking to go the classic and sophisticated way with your spaces.











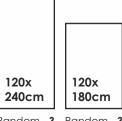
FUSONYX DOVE

 $\underline{\text{Technology}} \cdot iM^{\text{+}}$

<u>Type</u> - colorbody

<u>Thickness</u> - 9mm





Random - 3 Random - 3









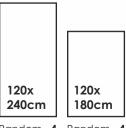
CINEREA RIVER

 $\underline{\text{Technology}} \cdot iM^{\text{+}}$

<u>Type</u> - colorbody

<u>Thickness</u> - 9mm






Random - 4 Random - 4









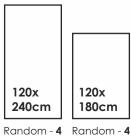
MICHELANGELO RUST

 $\underline{\text{Technology}} \cdot iM^{\text{+}}$

<u>Type</u> - colorbody

<u>Thickness</u> - 9mm













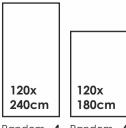
STATUARIO NEX

 $\underline{\text{Technology}} \cdot iM^{\text{+}}$

<u>Type</u> - colorbody

<u>Thickness</u> - 9mm






Random - 4 Random - 4









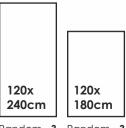
STATUARIO PRESTO

 $\underline{\text{Technology}} \cdot iM^{+}$

<u>Type</u> - colorbody

<u>Thickness</u> - 9mm





Random - 3 Random - 3









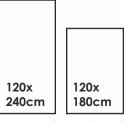
STATUARIO RHYME

 $\underline{\text{Technology}} \cdot iM^{\text{+}}$

<u>Type</u> - colorbody

<u>Thickness</u> - 9mm





Random - 4 Random - 4



SUN

EXPLORE PURE RADIANCE

From light cream to dark brown, the warm designs of classic marbles and the adventurous fusions, are capable of adding a touch of comfort and warmth to your spaces.











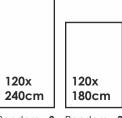
FUSONYX BEACH

 $\underline{\text{Technology}} \cdot iM^{\text{+}}$

<u>Type</u> - colorbody

<u>Thickness</u> - 9mm














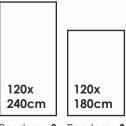
<u>ARMANI SUN</u>

 $\underline{\text{Technology}} \cdot iM^{\text{+}}$

 $\underline{\text{Type}}$ - colorbody

<u>Thickness</u> - 9mm





Random - 3 Random - 3









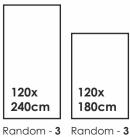
BOTTOCHINO CALDO

 $\underline{\text{Technology}} \cdot iM^{\text{+}}$

<u>Type</u> - colorbody

<u>Thickness</u> - 9mm














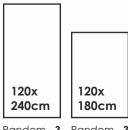
ROYAL TAUPE

 $\underline{\text{Technology}} \cdot iM^{\text{+}}$

<u>Type</u> - colorbody

<u>Thickness</u> - 9mm





Random - 3 Random - 3









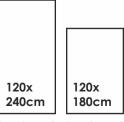
ARMANI MOCHA

 $\underline{\text{Technology}} \cdot iM^{\text{+}}$

<u>Type</u> - colorbody

<u>Thickness</u> - 9mm





Random - 3 Random - 3










COPPER

 $\underline{\text{Technology}} \cdot iM^{\text{+}}$

<u>Type</u> - colorbody

<u>Thickness</u> - 9mm





Random - 3 Random - 3

Technical Specification

CHARACTERISTIC	STANDARD AS PER ISO13006:2018/ EN14411 Gr.Bla	MEAN VALUE OF SIMPOLO	TEST METHOD
Regulatory Properties ————————————————————————————————————			
Deviation in Length and Width	± 0.30 % (±1.00mm)	± 0.10 %	ISO 10545-2
Deviation in Thickness	± 5.00 % (±0.50mm)	± 4.00 %	ISO 10545-2
traightness in Side	± 0.30 % (±0.80mm)	± 0.10 %	ISO 10545-2
Rectangularity	± 0.30 % (±1.50mm)	± 0.10%	ISO 10545-2
urface Flatness Central Curvature	± 0.40 % (±1.80mm)	± 0.20 %	ISO 10545-2
urface Flatness Edge Curvature	± 0.40 % (±1.80mm)	± 0.20 %	ISO 10545-2
urface Flatness Warpage	± 0.40 % (±1.80mm)	± 0.10 %	ISO 10545-2
urface Quality	>95% defects free	>95% defects free	ISO 10545-2
mall Color Difference(for Plain Colour)	ΔE <1.00	ΔE < 0.30	ISO 10545-16
Glossiness (Polished)	as per mfg.	Gloss Value >90	Gloss Meter 60°
Glossiness (Matt)	as per mfg.	3< Gloss Value <7	Gloss Meter 60°
Glossiness (Satin/Posh)	as per mfg.	7< Gloss Value <18	Gloss Meter 60°
tructural Properties ————————————————————————————————————			
Vater absorption	≤0.50 %	≤0.060 %	ISO 10545-3
Bulk density	as per mfg.	Min. 2.28 g/cc	ISO 10545-3
Massive Mechanical Properties ————			
Modulus of rupture	Min. 35.0 N/mm ²	Min. 42.0 N/mm ²	ISO 10545-4
reaking strength thickness <7.5	Min. 700.0 N	Min. 1000.0 N	ISO 10545-4
reaking strength thickness ≥7.5	Min. 1300.0 N	Min. 1800.0 N	ISO 10545-4
reaking strength thickness ≥7.5(15mm)	Min. 1300.0 N	Min. 7500.0 N	ISO 10545-4
urface Mechanical Properties ————			
MOH'S hardness #	as per mfg.	Polished Min. 4*/ Satin, Posh & Matt Min. 6	BS EN 15771
urface abrasion resistance #	as per mfg.	Polished Min. 2 / Satin & Posh Min. 3 / Matt Min. 4	ISO 10545-7
Deep abrasion resistance #	Max. 175mm³	Max. 132mm³	ISO 10545-6
hermal Hydrometric Properties ————			
Moisture expansion	Max. 0.06%(0.6mm/m)	Max. 0.02mm/m	ISO 10545-10
hermal expansion(COE) at 100°C	as per mfg.	Max. 6.0 x 10 ⁻⁶	ISO 10545-8
hermal shock resistance	Min. 10 Cycle	Min. 10 Cycle	ISO 10545-9
mpact resistance(COR) #	Min. 0.55	Min. 0.55	ISO 10545-5
rost resistance	as per mfg.	Frost Proof	ISO 10545-12
Chemical Properties ————————————————————————————————————			
Resistance to staining glazed	Min. Class 3	Min. Class 4	ISO 10545-14
Resistance to household chemicals & wimming pool salts glazed	Min. Class GB	Min. Class GA	ISO 10545-13
Resistance to low concentrate acid and alkalis glazed	e acid and as per mfg. Min. Class GLA**		ISO 10545-13
esistance to high concentrate acid and as per mfg. Ilkalis glazed		Min. Class GHB**	ISO 10545-13
afety Properties ————————————————————————————————————			
kid resistance(DCOF-DRY) ##	as per mfg.	Glossy P0(<12) / Posh ≥P1(12-24) / Matt ≥P2(25-34)	BS 7976-2
lip resistance(DCOF)(R value) ##	as per mfg.	R9 to R13	DIN 51130
ire resistance	as per mfg.	Fire Proof	N.A.

Packing Details

PRODUCT	SIZE	ACTULE SIZE	SIZE IN INCH	THICKNESS	TILES / BOX	COVERAGE	AREA / BOX
DICCO	120x240cm	1200x2400mm	48x96in	9mm	1pc	31.00 Sq ft	2.88 Sq m
RICCO	120x180cm	1200x1800mm	48x71in	9mm	2pc	46.50 Sq ft	4.32 Sq m

^{*} With Nano polished


** Except Hydrofluoric Acid & it's compound

Tiles Intended for use on floor

As per customer requirement

Installation Suggestions





Traditional Floor Laying

Laying SIMPOLO Tiles requires similar laying conditions to those required for traditional formats. Requires the adhesive to be applied both on the setting bed and on the back of the tile.

SIMPOLO Tiles for flooring require the following conditions:

- A flat surface;
- Clean and free from dust, scraps and any lumps of cement;
- The setting bed must be uniform and have already undergone the drying shrinkage process;
- · Repair of any cracks;
- Any uneven parts on the surface must be filled with suitable levelling compounds.

INSTRUMENTS REQUIRED

- Cement-based powder adhesive for full spread
- 3x3mm square toothed trowel and 15mm round toothed trowel;
- Frame with suction cups for handling or double suction cups;
- Non-bounce plastic mallet 170x370mm;
- Levelling system: base clip + wedge + pliers.

PROCESSING STAGES

BONDING TO THE FLOOR

- 1) Ensure that the surface to be covered is solid, flat and free from dust and oil/grease.
- 2) Use the adhesives described above mixed according to the specifications indicated in the technical data sheet of the chosen adhesive.
- 3) Spread the adhesive onto the surface to be covered with a 15mm round toothed trowel across an area of 5/10 cm more than the dimensions of the Tile.
- 4) With the tile in a vertical position on the handling frame, spread the adhesive onto the back of the slab with a 3x3mm square toothed trowel.
- 5) Using the frame with suction cups, bring the tile into a horizontal position and lay it.
- 6) To guarantee uniform bonding of the slab, the special 170x370mm non-bounce plastic mallet must be used, tapping from the middle towards the edges so as to remove any air pockets between the back of the tile, the adhesive and the surface to be tiled.
- 7) Using the levelling system.

LEVELLING SYSTEM

The levelling system aims to guarantee perfectly levelled floors simply and quickly, eliminating any unevenness between the tiles. The levelling system is strongly recommended for laying SIMPOLO Tiles.

Instruments required

- Base clip;
- Wedge;
- Adjustable pliers for installing floors/wall tiles.

Application of the levelling system

Positioning the base clip:

- a) After spreading the adhesive, insert the base clip below the SIMPOLO tile on the 4 sides.
- b) Depending on the format of the tile, position one or more supports for each side of the tile.
- c) Position the tile.

Inserting the wedge:

- a) Insert the wedge in the slot of the support, taking care not to exceed the breaking point.
- b) To make inserting the wedge easier, it is recommended to use the adjustable pliers.

Removing the support:

a) Once the adhesive has dried, the protruding part of the support can be separated from the base clip by tapping with your foot in line with the joint.

GENERAL ADVICE FOR GROUTING

Pay attention while choosing joint sealants: check the technical sheets, choose them shade matched and follow carefully the recommended cleaning times, as many new generation coloured sealants contain pigments and additives that can be very strong. For polished/glossy surfaces do not use epoxy grouts or synthetic based flexible mortars (Flexfughe) and do not add additives/latexes to the grout, as they make the removal of residues with standard detergents very difficult. However, should you decide to use them, it is recommended to make a previous test off site

Cleaning And Maintenance

Introduction

All SIMPOLO Tiles are easy to clean and maintain. Regular cleaning highlights the aesthetic features of the Tiles and gives the floor and Wall exceptional shine.

Initial Cleaning

The initial cleaning done immediately after the flooring laid is of essential importance for removing all mortar, adhesives and epoxy residues that may be left in the joints. In this initial phase, we recommend that you use an acid product such or Clenza, in a 1:5 concentration. Rub

energetically to obtain the maximum cleaning. After washing the floor, which is just as important, rinse thoroughly with plenty of water to remove all traces of the detergent used. These steps are recommended for all SIMPOLO collections.

Maintenance And Care

Thanks to the characteristics of the production process (high firing temperature, raw materials of great quality, sinterizing process), the surface of SIMPOLO material is waterproof (the water absorption is minimum). Therefore the dirt cannot penetrate but it is necessary to remove it from the surface. For this procedure do not use detergents containing waxes or waxing products, in order to avoid the

forming of greasy layers; for choosing the most appropriate detergent refer to the following chapters. After the installation of floors, particularly of those made with polished materials, the surfaces should be adequately protected with particle board or other suitable materials in order to protect them from dirt and on-site processing. This prevents damage caused by subsequent processing.

General Recommendations

For commercial and heavily used surface areas such as airports, hospitals, supermarkets, and any public spaces with heavy foot traffic which are thus subject to considerable soiling, it is necessary to use automatic cleaning machines with suction of the washing liquids. This allows not only deep cleaning, but also the continuous removal of liquids containing substances that cause soiling, thus preventing the formation of films which are very difficult to remove. Any detergent on the market can be used in the desired concentration for cleaning the high

technology sinterized SIMPOLO products, with the exception of HYDROFLUORIC acid (HF) or its compounds, according to UNI-EN 176 standards. In order to keep costs limited and speed up maintenance operations, the concentration of the detergent must always be as low as possible. For raised floors we suggest to choose bright or polished surfaces in large sizes: these materials can be dry cleaned or with the minimum use of liquids. After the floor is laid it is necessary to make a very accurate initial cleaning with proper products.

Posh/Matt Tiles

For these Tiles, after completing the steps described in the section "Initial Cleaning", you only need to clean the floor with hot water containing small quantities of an alkaline detergent such as Red Harpic & Clenza in a concentration 1:200. On these types of surface it is not advisable to apply

a waterproofing product: the absence of porosity causes the waterproofing agent to deposit on the surface in an uneven way and to have unpleasant aesthetic effects.

Commonly Affected Stains Guidence

For highly aggressive cleaning caused by some common food and substances follow the table below.

Sr. No.	SUBSTANCES	NANO TREATED SURFACE	REGULAR SURFACE		
Α. [A. DOMESTIC AREA				
1	GREEN VEGITABLE STAIN	WET COTTON CLOTH	MILD DETERGENT		
2	FRUIT STAIN	WET COTTON CLOTH	MILD DETERGENT		
3	DAL-SAMBHAR	WET COTTON CLOTH	CITRIC ACID/ NIMBU		
4	CURRY	WET COTTON CLOTH	CITRIC ACID/ NIMBU		
5	TOMATO SAUCE	WET COTTON CLOTH	CITRIC ACID/ NIMBU		
6	SOYA SAUCE	WET COTTON CLOTH	MILD DETERGENT/CITRIC ACID/ NIMBU		
7	EDIBLE OIL	WET COTTON CLOTH	BAKING SODA/ MILD DETERGENT/ACETONE#/TURPENTINE#		
8	SINDUR OIL MIX	WET COTTON CLOTH	BAKING SODA/ MILD DETERGENT/ACETONE#/TURPENTINE#		
9	GHEE	WET COTTON CLOTH	BAKING SODA/ MILD DETERGENT/ACETONE#/TURPENTINE#		
10	COLD DRINKS	WET COTTON CLOTH	MILD DETERGENT/HOUSEHOLD CLEANER		
11	TEA	WET COTTON CLOTH	MILD DETERGENT/HOUSEHOLD CLEANER/STRONG ALKALINE SOLUTION		
12	COFFIEE	WET COTTON CLOTH	MILD DETERGENT/HOUSEHOLD CLEANER/STRONG ALKALINE SOLUTION		
13	WAX	WET COTTON CLOTH	PAINT REMOVER		
14	LEAD PENCIL	WET COTTON CLOTH	PLAIN WATER/ HYDROCHLORIC ACID		
15	SKETCH PEN	WET COTTON CLOTH	HOUSEHOLD DETERGENT		
16	NORMAL COLOR PENCIL	WET COTTON CLOTH	HOUSEHOLD DETERGENT		
17	WAX PENCIL	WET COTTON CLOTH	PAINT REMOVER		
18	WATER COLOR	WET COTTON CLOTH	PLAIN WATER		
19	MARKER	WET COTTON CLOTH	DILUTE SULPHURIC ACID#/ TOLUENE#/XYLENE#		
20	NAIL POLISH	nail polish remover	nail polish remover		
21	SHOE POLISH LIQUID	WET COTTON CLOTH	HOUSEHOLD DETERGENT		
22	CHERRY SHOE POLISH	WET COTTON CLOTH	WET COTTON CLOTH		
23	HAIR DYE	DILUTE NITRIC ACID	DILUTE NITRIC ACID		
24	HAIR MEHENDI	DILUTE HYDROCHLORIC ACID	DILUTE HYDROCHLORIC ACID		
25	LIPSTICS	WET COTTON CLOTH	HYDROGEN PEROXIDE/ HOUSEHOLD CLEANER		
26	BLUE INK	WET COTTON CLOTH	ACETONE#/ TURPENTINE#/ TRICHLOROETHYLENE#		
27	BLACK INK	WET COTTON CLOTH	ACETONE#/ TURPENTINE#/ TRICHLOROETHYLENE#		
28	HAND MEHENDI	WET COTTON CLOTH	DILUTE HYDROCHLORIC ACID		
29	TURMERIC	WET COTTON CLOTH	MILD DETERGENT		
30	GLUE	WET COTTON CLOTH	ACETONE#/ TURPENTINE#		
31	UJALA	WET COTTON CLOTH	ACETONE#/ TURPENTINE#/ TRICHLOROETHYLENE#		
32	TOMATO KETCHUP	WET COTTON CLOTH	CITRIC ACID/ NIMBU		
33	OLIVE OIL	WET COTTON CLOTH	BAKING SODA/ MILD DETERGENT/ACETONE#/TURPENTINE#		
34	MUSTERED OIL	WET COTTON CLOTH	BAKING SODA/ MILD DETERGENT/ACETONE#/TURPENTINE#		
В. ⊢	IOTEL / FAST FOOD/ CAF	É HOUSE ETC			
1	DAL	WET COTTON CLOTH	CITRIC ACID/ NIMBU		
2	CURRY	WET COTTON CLOTH	CITRIC ACID/ NIMBU		
3	TURMERIC	WET COTTON CLOTH	MILD DETERGENT		
4	CHILLY	WET COTTON CLOTH	MILD DETERGENT		
5	EDIBLE OIL	WET COTTON CLOTH	BAKING SODA/ MILD DETERGENT/ACETONE#/TURPENTINE#		
6	PICKLE	WET COTTON CLOTH	CITRIC ACID/ NIMBU		
7	TOMATO SAUCE	WET COTTON CLOTH	CITRIC ACID/ NIMBU		
8	CHILLY SAUCE	WET COTTON CLOTH	BAKING SODA/ MILD DETERGENT		
9	SOYA SAUCE	WET COTTON CLOTH	MILD DETERGENT/ CITRIC ACID/NIMBU		
10	COLD DRINKS	WET COTTON CLOTH	MILD DETERGENT		
11	FRUIT STAIN	WET COTTON CLOTH	MILD DETERGENT		
12	WINE/ ALCOHOL	WET COTTON CLOTH	MILD DETERGENT		
13	TEA	WET COTTON CLOTH	MILD DETERGENT/HOUSEHOLD CLEANER		
14	COFFIEE	WET COTTON CLOTH	MILD DETERGENT/HOUSEHOLD CLEANER		
15	ICE CREAM	WET COTTON CLOTH	MILD DETERGENT/HOUSEHOLD CLEANER		
16	CEGARETTE END	WET COTTON CLOTH	HYDROCHLORIC ACID		

Sr. No.	SUBSTANCES	NANO TREATED SURFACE	REGULAR SURFACE		
C. I	C. MISELLANEOUS PLACE				
1	PAINT	WET COTTON CLOTH	PAINT REMOVER/ METHYLE ETHYL KETONE#/ TOLUENE#		
2	EPOXY/RESIN	WET COTTON CLOTH	TRICHLOROETHYLENE#/DICHLORO METHANE#		
3	GLUE	WET COTTON CLOTH	ACETONE#/ TURPENTINE#		
4	RUST	WET COTTON CLOTH	HYDROCHLORIC ACID		
5	TAR	WET COTTON CLOTH	TRICHLOROETHYLENE#/METHYLE ETHYL KETONE#		
6	TYRE MARK	WET COTTON CLOTH	METHYLE ETHYL KETONE#		
7	CEMENT	WET COTTON CLOTH	HYDROCHLORIC ACID		
8	BLOOD	WET COTTON CLOTH	DILUTE NITRIC ACID		
9	GREASE	WET COTTON CLOTH	DETERGENT		
10	MOBIL OIL	WET COTTON CLOTH	DETERGENT		
11	METHELEN BLUE	WET COTTON CLOTH	PHOSPHORIC ACID#/ HYDROCHLORIC ACID		
12	IODENE	WET COTTON CLOTH	HYDROCHLORIC ACID		
13	RED AGENT	WET COTTON CLOTH	WET COTTON CLOTH		
14	GREEN AGENT	WET COTTON CLOTH	WET COTTON CLOTH		
15	POTASSIUM PARMANGANET	WET COTTON CLOTH	HYDROCHLORIC ACID		
16	VAERNISH	WET COTTON CLOTH	ACETONE# / TURPENTINE#		

Note: It is recommended that any kind of stain needs to get clean immediately / as soon as possible.



Sintering Technology

The latest Sintering Technology is capable of reaching very high temperatures up to 1225°C. and above, therefore the technical characteristics of ceramics are strengthened and amplified. The resultant product has high strength with certain amount of Elastic flexibility.



Impact Resistance

This material has incredible Strength, MOR is 40N/mm2 (Granite is 13.8N/mm2), breaking strength 2000N (at least 30% to 40% better than Granite) and an impact resistance of 0.55.



Zero Water Absorption (<0.06%)

The sintering at exceptionally high temperatures renders the product resistant to Scratching, staining and fading because of it's near zero water absorption (<0.06%) whereas in case of Granite, it is 0.15%.



Stain Resistant

Low porosity makes these sintered surfaces impervious to harsh chemicals like bleach, hydrochloric acid and other cleaning agents. Sintered slabs are able to withstand extreme heat and can be spray painted with no irreversible damage to the material.

^{*} IMMEDIATE CLEANING ACTION IS THE BEST WAY
* CHEMICALS REFERENCE ARE FOR FIRST SUGGESTION FOR ANY DETAILS CONTACT COMPANY PERSONNEL

[#] DO NOT USE THESE CHEMICALS WITHOUT CONSIDERING EXPERT SUGGESTIONS

Simpolo Experience Center / Gallery / Shopee

GOA (Nuvem)

SIMPOLO EXPERIENCE CENTER S. No. 223, Beside kunde Suzuki, Old NH 17, Nuvem Salcete, Goa - 403 604 Mob.: +91 95298 50441

AMRITSAR

THE INDIAN MARBIE & GRANITE Shop No. 8 Ranjit Ave E block Market Opp. Chinmayya Mandhir, Punjab - 143 001. Mob.: +91 98552 03533

BARODA

SIMPOLO MARKETING 29, Dhanlaxmi Complex, Opp. Manglaya Hall, Near Airport Char Rasta, Harni Road, Baroda. Mob.: +91 99749 60603

BHOPAL

SHRI GORAJI MARBLE Plot No 91 - A, Airport Main Road, Near SBI Bank, Bhopal. Mob.: +91 84629 40479, +91 81093 44201

CHENNAL

I. K. CLASSIVA 867, Poonamallee High Road, Opp. Kilpauk Police Station, Before Sangam Theatre Kilpauk, Chennai - 600 010. Mob.: +91 98404 61888, +91 99402 52706

COCHIN

SREE VENKATESWARA AGENCIES XI/3397, T. D. East Sannidhi Road, Ernakulam - 682035 Mob.: +91 97444 45454

DHULIYA

VIRAJ CERAMICS 87/6, Opp. Hotel Sheetal, Parola Road, Balapur, Dhule - 424 001. Mob.: +91 98501 80401

HIMMATNAGAR

CERAMIC GALLERY Sankalp Complex, Samlaji Highway, Near Collage, Motupura, Himmatnagar. Mob.: +91 99798 93772, +91 99798 75772

HYDERABAD

CERAMIC INC. Solanki Plaza, 8-2-293/K/307, Kamalapuri Colony, Opp. Green Bawarchi Hotel, Hyderabad - 500 073. Tele:: +91 40 23334040, Mob.: +91 90000 18041

JAIPUR

IMPOLO GOLDEN WINGS TILE SQUARE 12, dharam nagar, gopalpura byepass, Jaipur, Rajasthan. Mob.: +91 8955594647

KAKINADA

OME AGENCIES #69-12-29/1, Near Spancer' S, Pithapuram Road, Kakinada - 533 005, Mob.: +91 9553300022

KOLHAPUR

KARADE CERAMICS Laxmi puri, opp adarsha Bhima Vastram, Kolhapur. Mob.: +91 99704 42244

AGRA

ARAVALI CERAMICS COMPANY (SIMPOLO GALLERY) NH. 2, Mauja Kuberpur, Near Reliance Petrol Pump, Tehsil Etmadpur, Agra.

AURANGABAD

VIJAY HOUSE OF FLOORINGS 9, Ajmera Towers, Below Bank of Baroda, Garkheda, Aurngabad - 431 005. Mob.: +91 92724 84848

BHAVNAGAR

H. F. INTERIORSS
Plote No.36 , "Anjaney", Ground Floor,
Beside D.B. Bath , Nr. Kaliyabid Water tank,
Opp. Victoriya Park, Bhavnagar.
Tele.: +91 278 2560215 / 16
Mob.: +91 99099 93244

BHUBANESWAR

CERAMIC WORLD 602, Rasulgrah, Opp. Kochillei Market, Cuttack Road, Bhubneswar. Mob.: +91 92384 99102

CHIKHLI

PRUTHVI ENTERPRISE Chikhli Bilimora Road, Chikhli, Dist. Navsari. Tele.: +91 2634 231200 Mob.: +91 98251 79455

CUTTACK

CERAMIC SALES CORPORATION Plot No.1650/2792, Gopalpur, NH - 5, Cuttack - 753 001. Mob.: +91 92384 99114

GANDHIDHAM

SIMPOLO GALLERY Sec. 1-A, Plot 91, First Floor, Gandhidham (Kutch). Mob.: +91 94267 37808

HISAR

SHRI RAM TILES & SANITARYWARE Priti Nagar, Balsamand Road, Opp. Nagar Nigam, Hisar (Haryana) Mob.: +91 94162 44559, +91 94666 41718

HYDERABAD

CERAMIC INC. HNO#4/70/37, Adarsh Nagar, Nagole, Secunderabad Tele: +91 40 65694040 / 5050

JAORA

SHUBH MARBLE AND GRANITE, 30, Industrail Area, Jaora (M.P.). Mob.: +91 98275 62933

KALABURAGI

SIMPOLO S B patil nagar, chandrakant patil school area, sedam main road, kalaburagi 585105 Mob.: +91 8970941000

KOLKATA

SIMPOLO GALLERY Ground Floor, D.B.52, Salt Lake City, Sector 1, Kolkata - 700 064. Mob.: +91 90733 53728

AHMEDABAD

SIMPOLO GALLERY First Floor, 103, Sumel - 2, Nr. Gurudwara, S.G. Highway, Bodakdev, Ahmedabad - 54. Mob.: +91 79 40037222

BANGALORE

SIMPOLO GALLERY #79 /1 & 144 /1-9, Kalkere Main Road, Horamavu Village, Banglore - 560 043. Tele.: +91 80 65462222, 65363333 Mob.: +91 99002 31333

BHILWARA

HINDUSTAN CERAMIC DISTRIBUTORS Shop No - 12, 13 Surbhi Enclave Opp. Gaytri Mandir Ashram Ajmer Road, Bhilwara. Mob.: +91 98290 40088

CHANDIGARH (Zirakpur)

New Tile World Zirakpur Patiala Road Zirakpur (Mohali)

COCHIN

SIMPOLO GALLERY 33/2380 A-A1, NH Bypass, Vyasali Bus Stop, Chakkraparambu, Cochin - 682 032. Mob.: +91 93493 39938

DEHRADUN

AARAMBH CERAMICS #241/2, First Floor, GMS Road, Near Ballupur Chowk, Satya Vihar Ballupur, Dehradun, Uttarakhand - 248 006. Mob.: +91 72520 02000

GORAKHPUR

SRIRAM TILES Lahiri Building, Bank Road, Gorakhpur - 273 001 Mob.: +91 94152 12082

HUBLI

KOLIWAD MARBLE AND GRANITE Near Manickbag Showroom, P.B. Road, Vidhyanagar, Hubli, Tele.: +91 836 2372580 / 4252580

INDORE

PARAG Race Course Road, Indore. Fax: +91 731 2547598 Tele.: +91 731 2535659 / 60

JODHPUR

SUN - DEEP TILES E-73, Kalptaru Shopping Center, Shastri Nagar, Jodhpur - 342 001. Mob.: +91 96720 11000

KOLHAPUR

CHANDWANI CERAMIC Opp. Hotel Shivtara, Kolhapur Sangli Road Shirioli Plot No.65/6, Shrioli. Tele.: +91 98220 42900

KOTA

AASHIYANA 285 Cm Tower Shopping Center, Kota 324007, Rajastan Mob.: +91 98299 99937

MUMBAI

SIMPOLO GALLERY Unit No.: 203, 2nd Floor, Morya Land Mark 2, Near Infinity Mall, Link Road Andheri (W), Mumbai - 400 053 Tele.: +91 22 40167131

NASHIK

THE CERAMIC STUDIO Shop No.18, Business Bay, Shrihari Kute Marg, Tidke Colony, Mumbai Naka Nashik - 422 002 Mob.: +91 88477 88888

NEW DELHI

TECHNO STONE Khasra No. 12, Fatehpur Beri, Chattarpur Mandir Road, Opp. Narayani Devi Charifable Dispnsary & Canara Bank, New Delhi - 110 074. Tele.: +91 11 65456660

PLINE

SRI PARAM MARKETING Vasant Vastu, Ground Floor Near Saubhagya Mangal Karyalay, Near City International School, Maharshi Nagar, Pune - 37. Mob.: +91 90280 11200 / 300

RAJKOT

SIMPOLO GALLERY Govardhan Society, Opp. Hill Burg App., Near Golden Super Market, Vidhyakunj Main Road, Rajkot. Mob.: +91 78744 74448

SANGAMNER

CERAMIC CENTER Opp. Barf Karkhana, Mathurabai Nagar, Kasara Dumala, Akola Road, Sangamner. (M.H.) Mob : +91 95616 13633

SILIGURI

S.S. SANITATION Mittal Square, 2nd Floor Opp. Anandaloke Nursing Home, Sevoke Road, Siliguri - 734001 (W.B) Mob.: +91 94340 27755

THRISSUR

CLASSIC SANITARY EMPORIUM Br. Classic Buildware, 11/ 479-A, Kolothumpady Irinjalakuda, Thrissur, Kerala. Mob.: +91 98472 10693

TRICHY

SHRI RANGA AGENCIES Shri Ranaa Towers. No. 9, Royal Road, Cantonment, Trichy Tele.: +91 431 2415751

NAGAUR

WELCOME TILES AND SANITARY Basni Road, Nagaur - 341 001, Mob.: +91 97840 32045, 988758 7715

NEEMUCH (MP)

CAPTAIN TILES CENTER 425, Scheme No. 36-A, Opp. Collector Office. Neemuch, Madhyapradesh. Mob.: +91 98980 60635 Email: captaintiles&yahoo.in

NOIDA

SIMPOLO VITRIFIED PVT .LTD H.139, First Floor Sector-63 Noida, Uttar Pradesh - 201 301 Tele.: +91 72270 21894

PUNE

STONE CAPITAL BY BHIKSHU GRANMART LLP Mula Road, Khadki, Pune, Maharashtra - 411 003 Mob.: +91 96076 30707

RANCHI

PINK CITY MARBLE Piska More, Ratu Road, Ranchi - 834 005. Mob.: +91 94313 51883, +91 94311 70475

SANGLI

VARDHMAN ENTERPRISE 213. Sanali Kolhapur Road Opp. Hyundai Showroom, Sangli-Ankali. Tele.: +91 233 2422022 / 20 Mob : +91 90110 93588 +91 89830 93588

SIRSA

Deepak Marbles Suratgari Bazar, Sirsa.

Mob.: +91 98961 00032

TIRUPUR

NANDHI PIPES No.39, Vignesh Nagar, Kaikattipudur, Tirupur Main Road, Avinashi - 641 654. Tele.: +91 4296 275740 Mob.: +91 94432 83885

TRICHY

AVTHAR CERAMICS No.1, New Chilan Nagar Trichy to Chennai bye pass. Road Trichy - 2. Mob.:+91 75400 00186

NAGPUR

NATURAL CERAMIC Muncipal House 3163/a/388 Minispar Hoss of Magpur, Hiwari Nagar Layout, Nagpur, Maharashtra - 440 008. Mob.: +91 73878 37332, +91 94236 80788

NEPAL

I I MARRIE HOUSE G.P.O Box No. 56, 14/389, Tokha Road Kathmandu Nepal Tele.: +977 14381218

PALAKKAD

M/S. K A V. SHAIK ROWTHER 31/671 Market Road Palakkad - 678 014, Tele.: +91 491 2502301, 2537771

RAIPUR

HOME STYLE & DECOR PVT.LTD Beside NH MMI Hospital, Oppsite Maruti Heritage, Dhamtari Road,Raipur-492001 (C.G) India Mob.: +91 98266 41666

RFWA

SANJAY TILES HOUSE Opp. New Bus stand, Near uppal, Motors, NH-7 Rewa -123 401, Madhya Pradesh

SATNA

MAHALAXMI TILES Gandhi Chowk. Satna. (M.P.) Mob.: +91 94247 62988

SURAT

SIMPOLO GALLERY 105-106, 1st Floor, Sapphire Business Hub, Opp. Green Arcade Madhuvan Circle to Green City Road, L.P. Savani Road, Pal. Adajan, Surat - 395 009 Mob.: +91 99796 18009, Tele.: +91 261 2760787

TIRUPUR

KAILAS TRADERS 4/193(1), Bharathi Nagar, Veerapapandi (po), Palladam Road, Tirupur - 641 605 Mob.: +91 98941 34340

TRIVANDRUM (Kerala)

TARA SANITARY WARES AND TILES Goodwill Tower, Pattom Plamoody Road, Pattom, Trivandrum, Kerala - 695 004. Mob.: +91 94470 55212

Our Representative

+91 72280 10183 AGRA +91 75748 62730 AHMEDABAD +91 99980 23911 AURANGABAD +91 86981 16989 BHATINDA +91 85951 97548 BANGALORE +91 93411 69424 +91 99989 51003 BARODA BHOPAL +91 93030 23222 +91 99256 23322 BHUBANESWAR +91 97252 40551 BHUJ BIKANER +91 74348 51099 **BILASPUR** +91 95222 23979 +91 93179 95222 CHANDIGARH CALICUT +91 75748 62674 COCHIN +91 93493 39938 CHENNAI +91 70944 74180 COIMBATORE +91 70944 74183 DELHI (N/W) +91 74348 51091 DELHI (S/E) +91 93132 62007 DEHRADUN +91 93586 66607 GURGAON +91 99533 50368

GUWAHATI +91 74348 51076 +91 72289 53030 GHAZIABAD **GWALIOR** +91 85179 74222 GOA +91 74348 51077 +91 74348 51096 HIMACHAL HISAR +91 75748 62785 HARYANA +91 93151 11717 HALDWANI +91 75748 62986 HARIDWAR +91 75748 62729 +91 93798 32244 HUBII INDORE +91 93000 97056 JMMU & KASHMIR +91 75748 62776 JALANDHAR +91 93570 32211 JABALPUR +91 93298 27222 JAIPUR +91 74348 51097 **JODHPUR** +91 95879 25005 KARNAL +91 75748 62793 KOLKATA +91 90733 53728 +91 74348 51095 KANPUR KANNUR/KASARGO +91 93886 46777 **KOTTAYAM** +91 70960 33349

KOLAHAPUR +91 93260 08009 LUCKNOW +91 93369 95222 LUDHIANA +91 99888 06328 MANGALORE +91 93412 99684 +91 99980 23914 MORBI MUMBAI +91 96198 12453 +91 95791 54555 NASIK NAGPUR +91 93734 64002 +917434851112 PUNE +91 74348 51102 PATNA ROHTAK +91 72530 92929 +91 73600 66902 **RANCHI** RAIPUR +91 95222 23980 RAJKOT +91 99980 23910 +91 95588 14899 SURAT SILIGURI +91 90733 53733 **TRISSUR** +91 93877 12233 TIRUNELVELI +91 70944 74181 +91 74348 51100 **UDAIPUR** VIJAYAWADA +91 93466 08791 +91 93966 35554 VISAKAPATNAM





Simpolo Vitrified Private Limited

HEAD OFFICE

Old Ghuntu Road, MORBI - 363 642. Gujarat, INDIA Tele.: +91 2822 241622, E-mail: customercare@simpolo.net

Simpolo Ceramics, USA Inc.

NEW YORK

1140 Avenue Of The America, New York 10036 (P) Tele.: (212) 884-8825

CALIFORNIA

626 Wilshir BLVD, Suite 410, Los Angeles, California 90017 Tele.: (213) 7327818

MUMBAI

Simpolo Gallery, Unit No.: 203, 2nd Floor, Morya Land Mark 2, Link Road, Andheri (W), Mumbai - 400 053. Tele.: +91 22 40167131, E-mail: mumbai@simpolo.net

AHMEDABAD

First Floor, 103, Sumel - 2, Near Gurudwara, S. G. Highway, Bodakdev, Ahmedabad - 380 054. Tele.: +91 79 400 37222, +91 79 400 52220, E-mail: ahmedabad@simpolo.net

DELHI

H-139, First Floor, Sector-63, Noida - 201 301, Uttar Pradesh. Mob.: +91 93103 90046, E-mail: delhi@simpolo.net

COCHIN

33/2380 A-A1 NH Bypass, Vysali Bus Stop, Chakkaraparambu, Cochin - 682 032. Mob.: +91 93493 39938, Fax: +91 4844 037118, E-mail: cochin@simpolo.net

KOLKATA

Ground Floor, DB - 52, Salt Lake City, Sector 1, Kolkata - 700 064. (W.B.) Mob.: +91 90733 53728, E-mail: kolkata@simpolo.net

www.simpolo.net | Toll Free No.: 1800-233-2223