



# Simpolo Vitrified Pvt. Ltd.

Old Ghuntu Road, MORBI - 363 642. Gujarat, INDIA. Tele.: +91 2822 242122, 241622, 243622, Fax: +91 2822 243122, E-mail: tiles@simpolo.net

**MUMBAI**Simpolo Gallery, Unit No.: 203, 2<sup>nd</sup> Floor, Morya Land Mark 2, Link Road, Andheri (W), Mumbai - 400 053. Tele.: +91 22 40167131, E-mail: mumbai@simpolo.net

First Floor, 103, Sumel - 2, Near Gurudwara, S. G. Highway, Bodakdev, Ahmedabad - 380 054. Tele.: +91 79 40037222, +91 79 40052220, E-mail: ahmedabad@simpolo.net

**DELHI** Simpolo House, C-1, South City-1, Gurgaon - 122 001. Haryana. Tele.: +91 124 4278820, E-mail: delhi@simpolo.net

**COCHIN**33/2380 A-A1 NH Bypass, Vysali Bus Stop, Chakkaraparambu, Cochin - 682 032.
Mob.: +91 9349339938, Fax: +91 4844037118, E-mail: cochin@simpolo.net

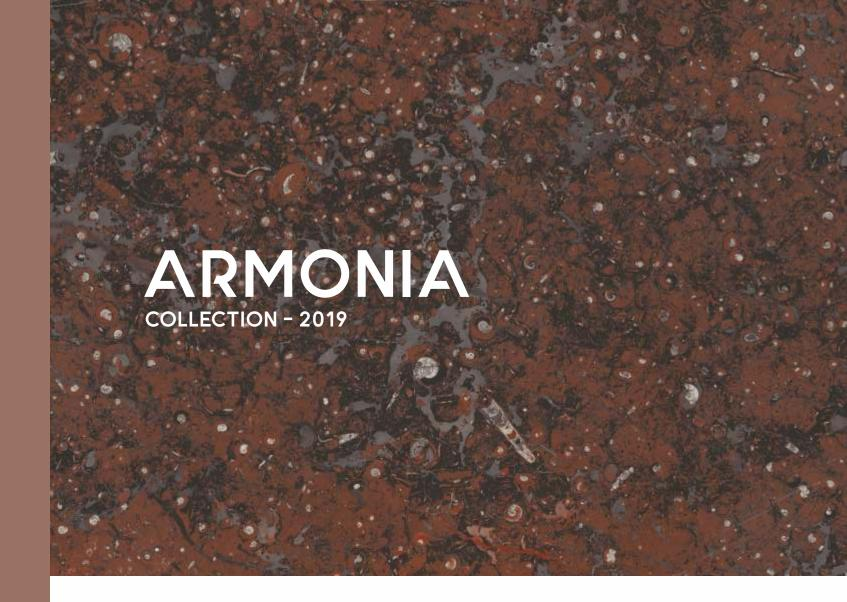
KOLKATA Ground Floor, DB - 52, Salt Lake City, Sector 1, Kolkata - 700 064. (W.B.) Mob.: +91 90733 53728, E-mail: kolkata@simpolo.net

www.simpolo.net | Toll Free No.: 1800-233-2223









# CREATIVE IDENTITY FOR CONTEMPORARY SPACES

With a contemporary perspective this collection manages to free the creative identity of matter. Emitting a warm aura this collection comes in six different colours, in hues ranging from brown to crema.

With an ability to enhance the projects with elegance, a little playing around with sizes (six of them) this collection can create an inseparable link between aesthetics and architecture.





# Our exploration

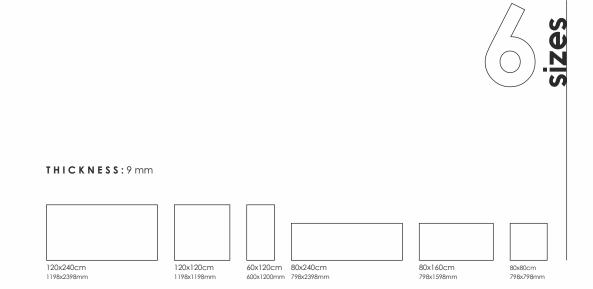
At Simpolo, Our source of inspiration is often nurtured by travelling and exploring through the wonders of the land. It is there that we find the essence of our inspiration. This new collection unites depth and simplicity, naturalness and mysticism, density and exquisite. The memories of the exploration becomes an ode to the beauty in any of the spaces. Because when nature speaks, spaces transform themselves into the life which we dream of.

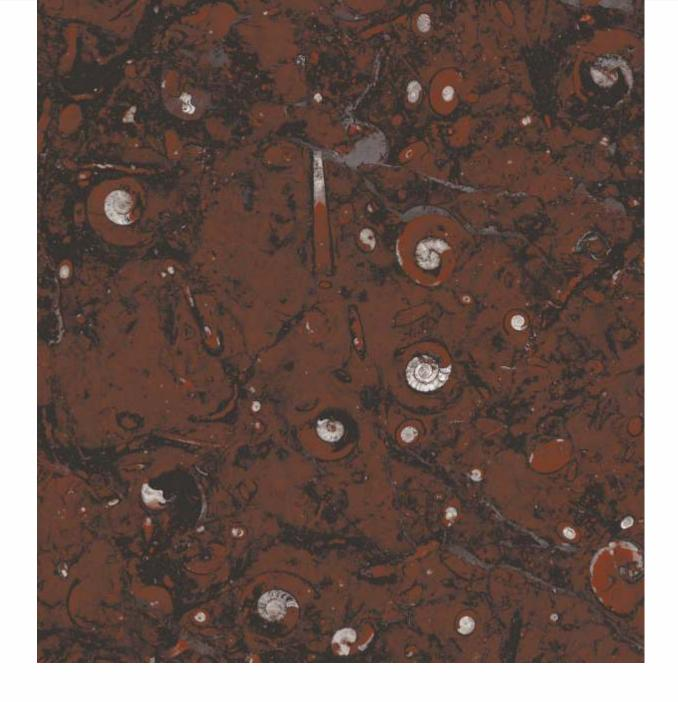






**High Glossy** 






# Maroon Fossile

Those that appear to be bright diamonds are actually prehistoric fossils trapped since ever in its deep brown depths.

Thanks to its contemporary perspective, it manages to free the creative identity of nature.





SURFACE: High Glossy

THICKNESS:9 mm

Floor

Maroon Fossile \_Size : 120x120cm / 1198x1198mm







Silk Polish

120x240cm 1198x2398mm

80x160cm 798x1598mm



**High Glossy** 



THICKNESS:9 mm



120x120cm 1198x1198mm


60x120

60x120cm 80x240cm 600x1200mm 798x2398mm

80x 798x

80x160cm 80x 798x1598mm 798

80x80cm 798x798mm



# **Bottochino Caldo**

Bright and sparkling like a pearl, the magic that emanates makes it truly unique in the cream-colored marble category.

Bottichino Caldo is very precious marble due to its extraordinary decorative features, it perfectly suits environments dominated by sophistication. It is the ideal material to adorn the interiors with an in disputed touch of glamour.



#### Wall

Novelle Crema \_Size : 60x120cm / 600x1200mm Armonia Decor 2 \_Size : 60x120cm / 600x1200mm

# Floor


Havana Brown \_Size : 60x120cm / 600x1200mm

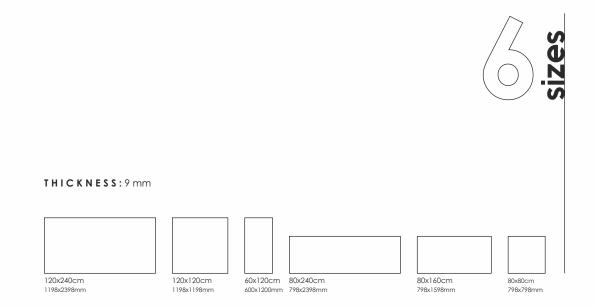
more faces available




THICKNESS:9 mm SURFACES: High Glossy, Silk Polish









# Rosso Colleman

An intense red color marble, very suitable for prestigious floors and coverings, especially in large spaces that fully exalt the beauty of natural designs.



Rosso colleman \_Size : 80x160cm / 798x1598mm

# Floor

Novelle Crema \_Size : 80x160cm / 798x1598mm

more faces available







Silk Polish

120x240cm 1198x2398mm

80x160cm 798x1598mm



High Glossy

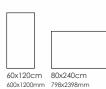


THICKNESS:9 mm




120x120cm 1198x1198mm











# Novelle Crema

This marble converts any space into a unique place full of beauty.

The Cream Nouvelle, is an eclectic and bright material, which fits perfectly in all types of environments, especially in valuable interiors.





SURFACE:Silk Polish
THICKNESS:9 mm

Armonia collection

Wall
Havana Brown \_Size : 80x160cm / 798x1598mm

Floor
Crema Marfil \_Size: 120x240cm / 1198x2398mm





Silk Polish

100.040
120x240cm
1198x2398mm

80x160cm 798x1598mm



High Glossy

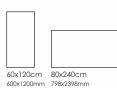


THICKNESS:9 mm



120x120cm 1198x1198mm













# Havana Brown

Powerful, incredibly elegant, Havana Brown offers the charm of a natural stone that knows how to be unique, emphatic, extremely beautiful and timeless. An extraordinary material to envelop a luxury environment with a classic aesthetic balance



SURFACES: High Glossy, Silk Polish

THICKNESS:9 mm






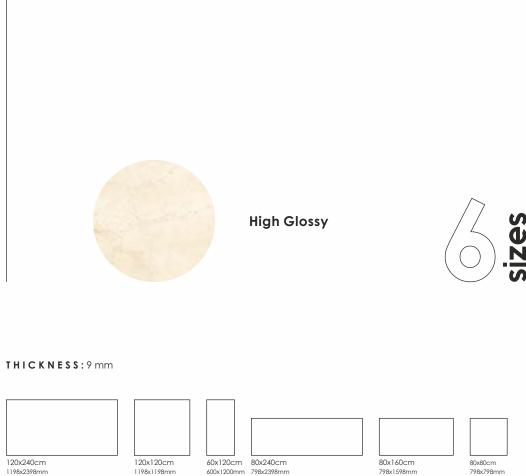
Wal


Havana Brown \_Size : 80x160cm / 798x1598mm

loor

Bottochino Caldo\_Size: 80x80cm / 798x798mm Armonia Decor 1 \_Size: 80x160cm / 798x1598mm







# Crema Marfil

A smooth and shiny Ivory color is internationally recognized as the best cream-colored marble in the world.


The natural beauty of this metamorphic rock combined with the technical qualities of porcelain is the main choice in the world of architecture.




120x240cm 1198x2398mm

SURFACE: High Glossy

THICKNESS:9 mm





Wal

Bottochino Caldo \_Size : 80x160cm / 798x1598mm Mosaic Leaf Decor \_Size : 28x30cm / 280x300mm Floor

Rosso Colleman \_Size : 80x160cm / 798x1598mm



120x240cm / 1198x2398mm



80x240cm / 798x2398mm



80x160cm / 798x1598mm



120x120cm / 1198x1198mm



60x120cm / 600x1200mm



80x80cm / 798x798mm

**Maroon Fossile** 



120x240cm / 1198x2398mm



80x240cm / 798x2398mm



80x160cm / 798x1598mm



120x120cm / 1198x1198mm



60x120cm / 600x1200mm



80x80cm / 798x798mm

Bottochino Caldo



SURFACES: High Glossy, Silk Polish
THICKNESS: 9 mm



120x240cm / 1198x2398mm



80x240cm / 798x2398mm



80x160cm / 798x1598mm



120x120cm / 1198x1198mm



60x120cm / 600x1200mm



80x80cm / 798x798mm





120x240cm / 1198x2398mm



80x240cm / 798x2398mm



80x160cm / 798x1598mm



120x120cm / 1198x1198mm



60x120cm / 600x1200mm



80x80cm / 798x798mm

Novelle Crema





32 33



120x240cm / 1198x2398mm



80x240cm / 798x2398mm



80x160cm / 798x1598mm



120x120cm / 1198x1198mm



60x120cm / 600x1200mm



80x80cm / 798x798mm

Marble





120x240cm / 1198x2398mm



80x240cm / 798x2398mm



80x160cm / 798x1598mm



120x120cm / 1198x1198mm



60x120cm / 600x1200mm



80x80cm / 798x798mm

Crema Marfil







80x160cm / 798x1598mm





60x120cm / 600x1200mm

<u>Armonia Decor 2</u>



28x30cm / 280x300mm

**Mosaic Leaf Decor** 



60x120cm 600x1200mm

28x30cm 280x300mm

SURFACE: High Glossy

THICKNESS:9 mm

# Armonia decor



# **Armonia collection**

# **Product Introduction**

Sintered compact surface is one of the most innovative and versatile surface covering material invented in this century and Simpolo is the irst company in India to introduce the same.

All Natural Marbles, Granites and other varieties of stones are created in thousands of years by nature through Extreme heat and dynamic pressure.

Sintered compact surface is made by accelerating this process in factories, through the use of finest mix of Natural Raw materials' (Plastic clay component > 20%) and Compacting them to very high pressure by using GEA-Lamina 44,000 tones Hydraulic Presses and sintering (Vitrification) through heat treatment.









resistant



For wall application

For floor application

Fine detailing

Water resistant

# **Sintering Technology**

The latest Sintering Technology is capable of reaching very high temperatures up to 1225°C. and above, therefore the technical characteristics of ceramics are strengthened and amplified. The resultant product has high strength with certain amount of Elastic flexibility.



# **Impact Resistance**

This material has incredible Strength, MOR is 40N/mm2 (Granite is 13.8N/mm2), breaking strength 2000N (at least 30% to 40% better than Granite) and an impact resistance of 0.55.



# Zero Water Absorption (<0.05%)

The sintering at exceptionally high temperatures renders the product resistant to Scratching, staining and fading because of it's near zero water absorption (<0.05%) whereas in case of Granite, it is 0.15%.




# Stain Resistant

Low porosity makes these sintered surfaces impervious to harsh chemicals like bleach, hydrochloric acid and other cleaning agents. Sintered slabs are able to withstand extreme heat and can be spray painted with no irreversible damage to the material.

# Installation Suggestions





# **Traditional Floor Laying**

Laying SIMPOLO SCS requires similar laying conditions to those required for traditional formats. Requires the adhesive to be applied both on the setting bed and on the back of the tile.

SIMPOLO Tiles for flooring require the following conditions:

- A flat surface
- Clean and free from dust, scraps and any lumps of cement;
- The setting bed must be uniform and have already undergone the drying shrinkage process;
- Repair of any cracks
- Any uneven parts on the surface must be filled with suitable levelling compounds.

#### INSTRUMENTS REQUIRED

- Cement-based powder adhesive for full spread
- 3x3mm square toothed trowel and 15mm round toothed trowel:
- Frame with suction cups for handling or double suction cups;
- Non-bounce plastic mallet 170x370mm;
- Levelling system: base clip + wedge + pliers.

## Processing stages

# BONDING TO THE FLOOR

- 1) Ensure that the surface to be covered is solid, flat and free from dust and oil/grease.
- 2) Use the adhesives described above mixed according to the specifications indicated in the technical data sheet of the chosen adhesive.
- 3) Spread the adhesive onto the surface to be covered with a 15mm round toothed trowel across an area of 5/10 cm more than the dimensions of the Tile.
- 4) With the tile in a vertical position on the handling frame, spread the adhesive onto the back of the slab with a 3x3mm square toothed travel
- 5) Using the frame with suction cups, bring the tile into a horizontal position and lay it.
- 6) To guarantee uniform bonding of the slab, the special 170x370mm non-bounce plastic mallet must be used, tapping from the middle towards the edges so as to remove any air pockets between the back of the tile, the adhesive and the surface to be tiled.

7) Using the levelling system.

# LEVELLING SYSTEM

The levelling system aims to guarantee perfectly levelled floors simply and quickly, eliminating any unevenness between the tiles. The levelling system is strongly recommended for laying SIMPOLO Tiles.

Instruments required

- Base clip;
- Wedge;
- Adjustable pliers for installing floors/wall tiles.

Application of the levelling system

Positioning the base clip:

- a) After spreading the adhesive, insert the base clip below the SIMPOLO tile on the 4 sides.
- b) Depending on the format of the tile, position one or more supports for each side of the tile.
- c) Position the tile.

Inserting the wedge:

- a) Insert the wedge in the slot of the support, taking care not to exceed the breaking point.
- b) To make inserting the wedge easier, it is recommended to use the adjustable pliers.

Removing the support:

a) Once the adhesive has dried, the protruding part of the support can be separated from the base clip by tapping with your foot in line with the joint.

# GENERAL ADVICE FOR GROUTING

Pay attention while choosing joint sealants: check the technical sheets, choose them shade matched and follow carefully the recommended cleaning times, as many new generation coloured sealants contain pigments and additives that can be very strong. For polished/glossy surfaces do not use epoxy grouts or synthetic based flexible mortars (Flexfughe) and do not add additives/latexes to the grout, as they make the removal of residues with standard detergents very difficult. However, should you decide to use them, it is recommended to make a previous test off site



# **Cleaning And Maintenance**

#### Introduction

All SIMPOLO materials are easy to clean and maintain. Regular cleaning highlights the aesthetic features of the material and gives the floor an exceptional shine.

# **Initial Cleaning**

The initial cleaning done immediately after the flooring laid is of essential importance for removing all mortar, adhesives and epoxy residues that may be left in the joints. In this initial phase, we recommend that you use an acid product such as DETERDEK, in a 1:5 concentration. Rub

energetically to obtain the maximum cleaning. After washing the floor, which is just as important, rinse thoroughly with plenty of water to remove all traces of the detergent used. These steps are recommended for all SIMPOLO collections.

# **Maintenance And Care**

Thanks to the characteristics of the production process (high firing temperature, raw materials of great quality, sinterizing process), the surface of SIMPOLO material is waterproof (the water absorption is minimum). Therefore the dirt cannot penetrate but it is necessary to remove it from the surface. For this procedure do not use detergents containing waxes or waxing products, in order to avoid the

forming of greasy layers; for choosing the most appropriate detergent refer to the following chapters. After the installation of floors, particularly of those made with polished materials, the surfaces should be adequately protected with particle board or other suitable materials in order to protect them from dirt and on-site processing. This prevents damage caused by subsequent processing.

# **General Recommendations**

For commercial and heavily used surface areas such as airports, hospitals, supermarkets, and any public spaces with heavy foot traffic which are thus subject to considerable soiling, it is necessary to use automatic cleaning machines with suction of the washing liquids.

This allows not only deep cleaning, but also the continuous removal of liquids containing substances that cause soiling, thus preventing the formation of films which are very difficult to remove. Any detergent on the market can be used in the desired concentration for cleaning the high

technology sinterized SIMPOLO products, with the exception of HYDROFLUORIC acid (HF) or its compounds, according to UNI-EN 176 standards. In order to keep costs limited and speed up maintenance operations, the concentration of the detergent must always be as low as possible. For raised floors we suggest to choose bright or polished surfaces in large sizes: these materials can be dry cleaned or with the minimum use of liquids. After the floor is laid it is necessary to make a very accurate initial cleaning with proper products.

# **Matt Materials**

For these materials, after completing the steps described in the section "Initial Cleaning", you only need to clean the floor with hot water containing small quantities of an alkaline detergent such as FILA CLEANER in a concentration 1:200. On these types of surface it is not advisable to apply a waterproofing product: the absence of porosity causes the waterproofing agent to deposit on the surface in an uneven way and to have unpleasant aesthetic effects.

38 39

# For highly aggressive cleaning caused by some common food and substances follow the table below.

TYPE OF STAIN	CHEMICAL PRODUCT	EXAMPLE	
Grease	Alkaline - Solvent	Detergent	
Oil	Solvent	Ammonia, Backing Soda	
Ink	Oxidant - Solvent	Alcohol, Liquid Bleach, Nail Paint Remover	
Rust	Acid	Hydrochloric Acid, Vinegar, Red Harpic	
Lime	Acid	Descaling Reagent, Hydro Chloric Acid	
Cement	Acid	Hydro Chloric Acid	
Wine	Alkaline	Ammonia, Liquid Bleach	
Coffee	Alkaline - Solvent	Ammonia, Liquid Bleach	
Rubber	Solvent	Alcohol, Thinner	
Plaster	Acid	Hydro Chloric Acid	
Candle Wax	Solvent	Alcohol, Thinner	
lodine	Oxidant	Liquid Bleach	
Blood	Oxidant	Liquid Bleach	
Ice Cream	Alkaline	Liquid Bleach	

Note: It is recommended that any kind of stain needs to get clean immediately / as soon as possible.

# **Packing Details**

PRODUCT	SIZE	ACTUAL SIZE	THICKNESS	TILES / BOX	COVERAGE AREA / BOX
	120x240cm	1198x2398mm	9mm	1 pcs.	2.87 sq. mtr.
	120x120cm	1198x1198mm	9mm	2 pcs.	2.87 sq. mtr.
SIMPOLO	60x120cm	600x1200mm	9mm	2 pcs.	1.44 sq. mtr.
SCS	80x240cm	798x2398mm	9mm	2 pcs.	3.83 sq. mtr.
TILES	80x160cm	798x1598mm	9mm	2 pcs.	2.55 sq. mtr.
	80x80cm	798x798mm	9mm	3 pcs.	1.91 sq. mtr.
	28x30cm	280x300mm	9mm	6 pcs.	0.50 sg. mtr.





CHARACTERISTIC	STANDARD AS PER ISO13006:2012/ EN14411 Gr.Bla	STANDARD AS PER IS15622:2017 Gr.Bla	MEAN VALUE OF SIMPOLO SCS	TEST METHOD
Regulatory Properties —				
Deviation in length and width	±0.50 %	±0.10 %	± 0.10 %	ISO 10545-2 & IS 13630-1
Deviation in thickness	±5.0 %	±5.0 %	± 4.0 %	ISO 10545-2 & IS 13630-1
Straightness in side	±0.50 %	±0.10 %	± 0.10 %	ISO 10545-2 & IS 13630-1
Rectangularity	±0.60 %	±0.10%	± 0.10 %	ISO 10545-2 & IS 13630-1
Surface flatness Central Curvature	±0.50 %	±0.50 %	± 0.10 %	ISO 10545-2 & IS 13630-1
Surface flatness Edge Curvature	±0.50 %	±0.50 %	± 0.10 %	ISO 10545-2 & IS 13630-1
Surface flatness Warpage	±0.50 %	±0.50 %	± 0.10 %	ISO 10545-2 & IS 13630-1
Surface Quality	>95% defects free	>95% defects free	>95% defects free	ISO 10545-2 & IS 13630-1
Small Color Difference	ΔE <0.75	N.A.	No Change	ISO 10545-16
Glossiness (With Nano Polished)	As per Manufacturer	As per Manufacturer	> 90° **	Gloss Meter 60°
Glossiness (Without Polished)	As per Manufacturer	As per Manufacturer	7°< Gloss <14°**	Gloss Meter 60°
Glossiness (Satin Finished)	As per Manufacturer	As per Manufacturer	15°< Gloss <25°**	Gloss Meter 60°
Structural Properties —————				
Water absorption	≤0.50 %	≤0.080 %	≤0.050 %	ISO 10545-3 & IS 13630-2
Bulk density	>2.00 g/cc	Min 2.20 g/cc	> 2.28 gm/cc	DIN51082 & IS 13630-3
Massive Mechanical Properties —				
Modulus of rupture	Min. 35.0 N/mm <sup>2</sup>	Min. 35.0 N/mm <sup>2</sup>	Min. 37.0 N/mm <sup>2</sup>	ISO 10545-4 & IS 13630-6
Breaking strength thickness <7.5	Min. 700.0 N	Min. 700.0 N	Min. 1000.0 N	ISO 10545-4 & IS 13630-6
Breaking strength thickness ≥7.5	Min. 1300.0 N	Min. 1100.0 N	Min. 1600.0 N	ISO 10545-4 & IS 13630-6
Surface Mechanical Properties ——				
MOH'S hardness	Min. 4	Min. 5	Min 4***	EN 101 & IS 13630-13
Surface abrasion resistance-Glossy #	As per Manufacturer	Min. Class II	Min. Class 2/ Min Class II	ISO 10545-7 & IS 13630-11
Surface abrasion resistance-Matt #	As per Manufacturer	Min. Class II	Min. Class 3/ Min Class II	ISO 10545-7 & IS 13630-11
Thermal Hygrometric Properties —				
Moisture expansion	Max. 0.06	Max. 0.02	NIL	ISO 10545-10 & IS 13630-3
Thermal expansion(COE) at 100°C	As per Manufacturer	Max. 7.0 x 10-6	Max. 6.0 x 10-6	ISO 10545-8 & IS 13630-4
Thermal shock resistance	Min. 10 Cycle	Min. 10 Cycle	Min. 10 Cycle	ISO 10545-9 & IS 13630-5
Crazing Resistance at 7.5 Bar	As per Manufacturer	Min. 4 Cycle	Min. 6 Cycle	ISO10545-11 & IS 13630-9
Impact resistance(COR)	As per Manufacturer	Min. 0.55	Min. 0.55	ISO 10545-5 & IS 13630-14
Frost resistance	As per Manufacturer	As per Manufacturer	Frost Proof	ISO10545-12 & IS 13630-10
Chemical Properties —————				
**Resistance to Staining Glazed	Min. Class 3	Min. Class I	Min. Class 4/Min. Class I	ISO 10545-14 & IS 13630-8
**Resistance to Household Chemicals &Swimming Pool Salts Glazed	Min. Class GB	Min. Class AA	Min. Class GA/Min. Class AA	ISO 10545-13 & IS 13630-8
**Resistance to Low Concentrate Acidand Alkalis Glazed	As per Manufacturer	As per Manufacturer	Min. Class GLB****/Min. Class A****	ISO 10545-13 & IS 13630-8
**Resistance to High Concentrate Acidand Alkalis Glazed	As per Manufacturer	As per Manufacturer	Min. Class GHB****/Min. Class A****	ISO 10545-13 & IS 13630-8
Safety Properties —				
Skid resistance(DCOF-DRY)	As per Manufacturer	As per Manufacturer	>0.40	ISO 10545-17
Slip resistance(DCOF)( R value )##	As per Manufacturer	As per Manufacturer	N.A.	ISO 10545-17
Determination of Lead & Cadmium Release for Glazed Tiles	As per Manufacturer	N.A.	Dose not yield Pb & Cd	ISO 10545-15
Fire Resistance	As per Manufacturer	As per Manufacturer	Fire Proof	N.A.

**Packing Details** 

PRODUCT	PRODUCT	SIZE	ACTUAL SIZE	THICKNESS	TILES / BOX	COVERAGE AREA / BOX	
	120x240cm	1198x2398mm	9mm	1 pcs.	2.87 sq. mtr.	30.90 sq. ft.	
	120x120cm	1198x1198mm	9mm	2 pcs.	2.87 sq. mtr.	30.90 sq. ft.	
SIMPOLO	60x120cm	600x1200mm	9mm	2 pcs.	1.44 sq. mtr.	15.50 sq. ft.	
SCS	80x240cm	798x2398mm	9mm	2 pcs.	3.83 sq. mtr.	41.23 sq. ft.	
TILES	80x160cm	798x1598mm	9mm	2 pcs.	2.55 sq. mtr.	27.45 sq. ft.	
	28x30cm	280x300mm	9mm	6 pcs.	0.50 sq. mtr.	5.38 sq. ft.	

<sup>\*\*</sup> Gloosiness 90% with nano technology
\*\*\* Without nano technology (Unpolished Vitrified tiles)
\*\*\*\* Except Hydrofluoric Acid & it's compound
# Glaze tiles Intended for use on floor
## As per customer requirement

# Simpolo Gallery

#### AHMEDABAD

SIMPOLO GALLERY First Floor, 103, Sumel - 2 Nr. Gurudwara, S.G. Highway Bodakdev Ahmedahad - 54 Mob.: +91 79 40037222

### **BANGALORE**

SIMPOLO GALLERY #79 /1 & 144 /1-9, Kalkere Main Road, Horamavu Village, Banglore - 560 043. Tele.: +91 80 65462222, 65363333 Mob.: +91 99002 31333

### **BHOPAL**

SHRI GORAJI MARBLE Plot No 91 - A, Airport Main Road, Near SBI Bank Bhonal Mob.: +91 84629 40479 +91 81093 44201

### COCHIN

SIMPOLO GALLERY 33/2380 A-A1, NH Bypass, Vvasali Bus Stop, Chakkraparambu, Mob.: +91 93493 39938

# **ERNAKULAM**

KAITHRAN BUILD WARE 1X/600 C Kurumassery - 683 579. Ernakulam, Kerala. Tele: +91 /8/ 22/778/ Mob.: +91 94473 01945

# **GURGAON**

SIMPOLO GALLERY Simpolo House C-1, South City, Gurggon - 122 001

# SECUNDERABAD

CERAMIC INC. HNO#4/70/37 Adarsh Nagar, Nagole Tele.: +91 40 65694040 / 5050

# **JAIPUR**

GUPTA TILES 76, Rathi Nagar, Gajsinghpura, Gopalpura Bypass, Jaipur, Rajasthan. Mob.: +91 94133 84900

# KALABURAGI

Sy. No. 71 Bilgundi Gardens, Behind Kharge Petrol Pump, Sedam Ring Road Circle, Kalaburaai - Karnataka. Mob.: +91 89709 41000

# MUMBAI

SIMPOLO GALLERY Unit No.: 203, 2nd Floor, Morva Land Mark 2. Near Infinity Mall, Link Road, Andheri (W), Mumbai - 400 053 Tel.: +91 22 40167131

# AGRA

ARAVALI CERAMICS COMPANY (SIMPOLO GALLERY) NH. 2, Mauja Kuberpui Near Reliance Petrol Pump. Mob.: +91 99971 77711

### BARODA

SIMPOLO MARKETING 29. Dhanlaxmi Complex. Opp. Manglaya Hall, Near Airport Char Rasta, Harni Road Baroda Mob.: +91 99749 60603

### BHUBANESWAR

CERAMIC WORLD 602, Rasulgrah, Opp. Kochilei Market Cuttack Road, Mob.: +91 92384 99102

# CUTTACK

CERAMIC SALES CORPORATION Gopalpur, NH - 5 Mob.: +91 92384 99114

# GANDHIDHAM

SIMPOLO GALLERY Sec. 1-A, Plot 91, First Floor, Gandhidham (Kutch) Mob : +91 94267 37808

# HIMMATNAGAR

CERAMIC GALLERY Sankalp Complex Samlaji Highway, Near Collage, Motupura

Himmatnagar. Mob.: +91 99798 93772, +91 99798 75772

# HYDERABAD

CERAMIC INC. Solanki Plaza, 8-2-293/K/307, Kamalapuri Colony, Opp. Green Bawarchi Hotel, Hyderabad - 500 073. Tele: +91 40 23334040 Mob.: +91 90000 1804

# **JAORA**

SHUBH MARBLE AND GRANITE. 30, Industrail Area, Jaora (M.P.). Mob.: +91 98275 62933

# KOLHAPUR

CHANDWANI CERAMIC Kolhapur Sangli Road Shirioli Plot No.65/6, Shrioli. Tele.: +91 98220 42900

# NASHIK

THE CERAMIC STUDIO Shop No.18, Business Bay, Shrihari Kute Mara. Tidke Colony, Mumbai Naka, Nashik - 422 002. Mob.: +91 88477 88888

#### AURANGABAD

VIJAY HOUSE OF FLOORINGS 9. Aimera Towers Below Bank of Baroda, Garkheda. Aurngabad - 431 005. Mob.: +91 92724 84848

### BHAVNAGAR

H. F. INTERIORSS Plote No.36, "Anianey", Ground Floor. Beside D.B. Bath , Nr. Kaliyabid Water tank, Opp. Victoriya Park, Bhavnagar. Tele.: +91 278 2560215 / 16 Mob.: +91 99099 93244

## CHIKHLI

PRUTHVI ENTERPRISE Chikhli Bilimora Road, Chikhli Dist. Navsari. Tele: +91 2634 231200 Mob.: +91 98251 79455

#### DHULIYA

VIRAJ CERAMICS 87/6, Opp. Hotel Sheetal, Parola Road, Balapur, Dhule - 424 001 Mob.: +91 98501 80401

# GOA (Margao)

SILVER TRADE LINKS & Commercial Complex, Dongorwado, Near Nehru Stadium, Fatorda, Margao - Goa Tele.: +91 832 2741160 Mob.: +91 93723 34339

# HUBLI

KOLIWAD MARBLE AND GRANITE Near Manickbaa Showro P.B. Road, Vidhyanagar, Tele.: +91 836 2372580 / 4252580

# INDORE

PARAG Race Course Road. Indore. Fax: +91 731 2547598 Tele.: +91 731 2535659 / 60

# **JODHPUR**

SUN - DEEP TILES E-73, Kalptaru Shopping Center, Shastri Nagar. Jodhpur - 342 001. Mob.: +91 96720 11000

# KOLKATA

SIMPOLO GALLERY Ground Floor, D.B.52, Salt Lake City, Sector 1 Mob.: +91 90733 53728

# **NEW DELHI**

TECHNO STONE Khasra No. 12, Fatehpur Beri, Chattarpur Mandir Road, Opp. Narayani Devi Charifable Dispnsary & Canara Bank, New Delhi - 110 074. Tele.: +91 11 65456660

### NEPAL

JJ MARBLE HOUSE G.P.O Box No. 56. 14/389, Tokha Road, Kathmandu Nepal Ph: +977 14381218

### PUNE

SRI PARAM MARKETING Vasant Vastu, Ground Floor Near Saubhagya Mangal Karyalay, Near City International School Maharshi Nagar, Pune - 37 Mob.: +91 90280 11200 / 300

### RATLAM

CERAMIC CRAFT 17, College Road, Ratlam (MP) Mob.: +91 94251 03719

## SRI GANGANAGAR

PHOOL CHAND MILL STORE Lakkar Mandi, Ganesh Talkies Road, Mob.: +91 94140 88743, +91 97828 44424

# **THRISSUR**

CLASSSIC SANITARY EMPORIUM Br. Classic Buildware, 11/479-A, Kolothumpady, rinjalakuda, Thrissur, Kerala. Mob.: +91 98472 10693

# TRIVANDRUM (Kerala)

TARA SANITARY WARES AND TILES Goodwill Tower Pattom Plamoody Road Pattom Trivandrum Kerala - 695 004. Mob.: +91 9447055212

# PATNA

FUTURE COM Opp. Zakir Hussain Institute Near Variety Restaurant, Kumhrar Main Road Kankarbagh, Patna - 800 020. Tele.: +91 02993500

### RAJKOT

SIMPOLO GALLERY Govardhan Society, Opp. Hill Burg App. Nr. Golden Super Market Vidhyakunj Main Road, Rajkot. Mob.: +91 78744 74448

### **SANGAMNER**

CERAMIC CENTER Opp. Barf Karkhana Mathurabai Nagar, Kasara Dumala, Akola Road, Sangamner. (M.H.) Mob: +91 95616 13633

### **SURAT**

SIMPOLO IMPEX Nr. State Bank of India, Opp. Vijay Sales Rander Road, Surat. Tele.: +91 261 2760787 Mob.: +91 98257 66254, +91 99796 18009

# **THRISSUR**

MODERN SANITARY Chettpuzha, Building Kuruppam Road, Thrissur Mob.: +91 487 2442507, 3290468

# **VELLORE**

KEWAL CHAND VINODTH KUMAR, "Ambalal Lifestyles" Perumugai, Vellore - 632 009

# PALAKKAD

M/S. K A V. SHAIK ROWTHER 31/671 Market Road Palakkad - 678 014, Tele.: +91 491 2502301, 2537771

### RANCHI

PINK CITY MARBLE Piska More, Ratu Road, Ranchi - 834 005. Mob.: +91 94313 51883, +91 94311 70475

## SANGLI

VARDHMAN ENTERPRISE 213, Sangli Kolhapur Road Opp. Hyundai Showroom Sangli-Ankali. Tele: +91 233 2422022 / 20 Mob.: +91 90110 93588, +91 89830 93588

#### TIRUPUR

NANDHI PIPES No.39, Vignesh Nagar, Kaikattipudur, Tirupur Main Road. Avinashi - 641 654. Tele.: +91 4296 275740 Mob.: +91 94432 83885

# **TRICHY**

SHRI RANGA AGENCIES Shri Ranga Towers No. 9, Royal Road Tele.: +91 431 2415751

# CUSTOMER CARE

Toll Free: 1800 233 2223 Cell: +91 75748 62982 / 83 Email: customercare@simpolo.net

+91 93734 64002

+91 93703 71122

+91 79032 18106

+91 93734 64009

+91 70944 74181

+91 99256 23322

+91 99980 23910

+91 73600 66902

+91 90733 53733

+91 93151 11717

+91 95588 14899

+91 93877 12233

+91 70944 74185

+91 93493 39938

+91 70944 74182

+91 74348 51100

+91 93734 64003

+91 93466 08791

# Our Representative

AGRA +91 72499 03888 GUWAHAT +91 74348 51076 AHMEDABAD +91 99980 23911 **GWALIOR** +91 85179 74222 AURANGABAD +91 93268 99024 HUBIT +91 93798 32244 BANGALORE +91 93411 69424 HYDERABAD +91 93464 64191 BAREILLY +91 99114 50586 INDORE +91 93000 97056 BARODA +91 99989 51003 JABALPUR +91 93298 27222 JAIPUR +91 74348 51097 BHATINDA +91 93572 22303 BHOPAL +91 93030 23222 JALANDHAR +91 93570 32211 +91 99256 23322 +91 95879 25005 BHUBANESWAR JODHPUR BHUJ +91 97252 40551 KAIYAN +91 93734 64003 BIKANER +91 74348 51099 KANNUR +91 93886 46777 +91 93734 64005 KANPUR +91 74348 51095 BOMBAY +91 93887 83923 KOLHAPUR +91 93260 08009 CALICUT +91 93179 95222 +91 90733 53728 CHANDIGARH **KOLKATA** CHENNAL +91 70944 74180 LUCKNOW +91 93369 95222 COCHIN +91 93887 83923 LUDHIANA +91 93572 22303 COIMBATORE +91 70944 74183 MADURAI +91 70944 74180 DEHRADUN +91 93586 66607 MANGALORE +91 93412 99684 DELHI +91 74348 51072 MIRA ROAD +91 93734 64007 GOA +91 93723 34339 MORBI +91 99980 23914 GURGAON +91 74348 51091 MYSORE +91 93411 69424

NAGPUR NASHIK PATNA PUNE **PONDICHERRY** RAIPUR **RAJKOT** RANCHI **SILIGURI** SIRSA SURAT THRISSUR TIRUNELVELI TRIVANDRUM TRICHY **UDAIPUR** VIJAYAWADA VISAKHAPATNAM +91 93966 35554

Note	